

### **Graph Distance Report**

#### **Parameters:**

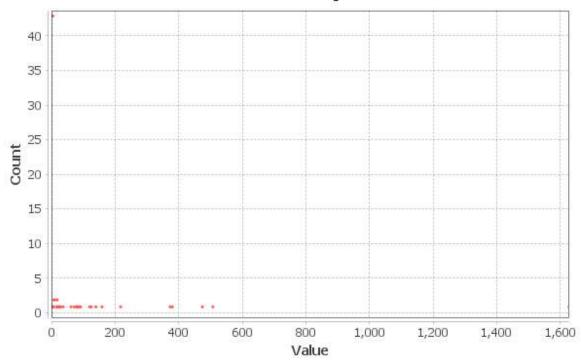
Network Interpretation: undirected

#### **Results:**

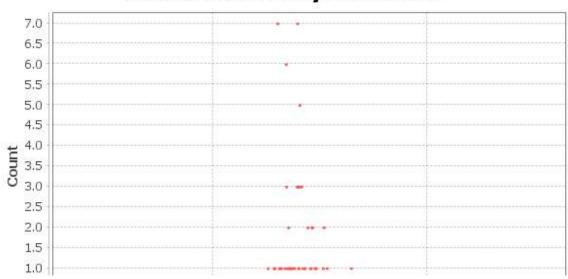
Diameter: 5 Radius: 3

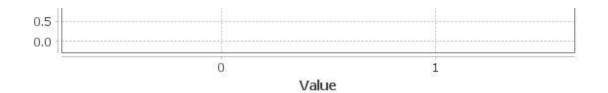
Average Path length: 2.6411483253588517

## **Betweenness Centrality Distribution**

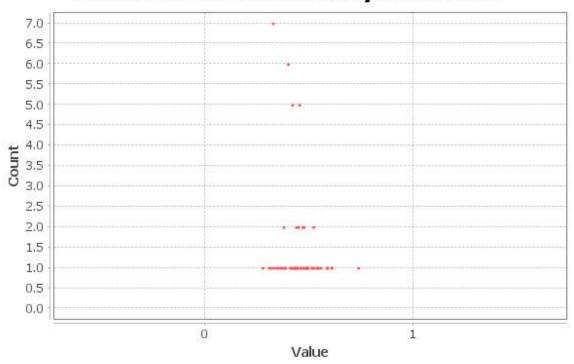


## **Closeness Centrality Distribution**

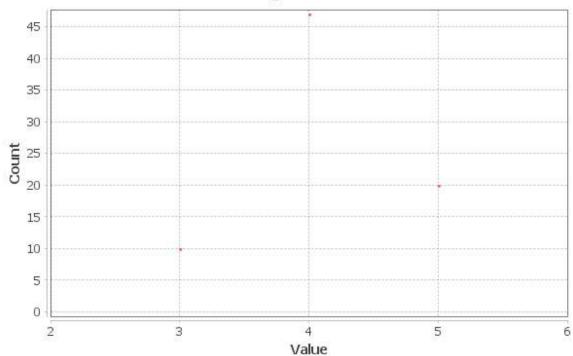




# **Harmonic Closeness Centrality Distribution**



# **Eccentricity Distribution**



#### Algorithm:

Ulrik Brandes, *A Faster Algorithm for Betweenness Centrality*, in Journal of Mathematical Sociology 25(2):163-177, (2001)